# **Clinical Pharmacology Review**

NDA/eCTD #: 207,960/0000 Proposed Brand Name: Quillichew ER

**Generic Name:** Methylphenidate HCl

**Dosage Form:** Extended-Release Chewable Tablet

**Dosage Strength:** 20 mg, 30 mg, 40 mg

**Indication:** Attention Deficit Hyperactive Disorder (ADHD)

**Sponsor:** Pfizer/NextWave Pharmaceuticals

**Submission Type:** 505(b)(2)

**Submission Date:** February 4, 2015

OCP Reviewers: Huixia Zhang, PhD; Hao Zhu, PhD

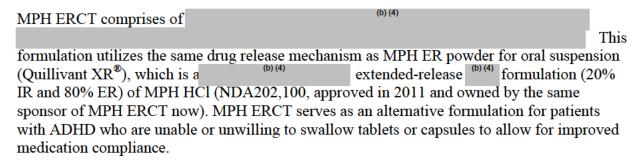
## **Table of Contents**

1. Executive Summary	2
1.1 Recommendation	3
1.2 Phase IV Commitments	
2. Question Based Review	4
2.1 Specific Questions	4
2.1.1 Are there evidence of effectiveness for Quillichew in pediatric patients aged 6-12	
years?	4
2.1.2 Can Quillichew be approved without designated efficacy study in adolescents and	
adults?	4
2.1.3 Can the same clinical response be expected when patients switch from Quillivant X	
suspension to Quillichew of the same dose?	
2.1.4 Can Quillichew be directly switched from the Methyline IRCT with the same daily	
dose?	
2.1.5 Can Quillichew be taken chewed or swallowed as whole?	6
2.1.6 Can MPH ERCT be given with alcohol?	7
2.2 Standard Questions	
2.2.1 What's the relative bioavailability of MPH ERCT?	
2.2.2 Does food affect the bioavailability of MPH ERCT?	
3. Individual Study Review	
4. NDA Filing Form2	21

#### 1. EXECUTIVE SUMMARY

Methylphenidate (MPH) is a prescription stimulant commonly used to treat Attention Deficit Hyperactive Disorder (ADHD). MPH is currently available in the market as immediate release (IR) solution, IR tablet, IR chewable tablet, extended release (ER) tablet, ER capsule, ER suspension, and ER transdermal patch.

In this submission, Pfizer is seeking approval of Quillichew ER, methylphenidate (MPH) HCl Extended-Release Chewable Tablets (ERCT) for the treatment of ADHD in patients aged 6 years and older, via 505b (2) approach. The reference listed drug (RLD) for this application is the orally administered Methylin® (methylphenidate HCl) Immediate Release Chewable Tablet (Methylin IRCT, NDA 21,475), which was initially approved by demonstrating bioequivalence to Ritalin tablet (505(b)(2)) in 2003. In this review, Quillichew and MPH ERCT are used interchangeably.



The efficacy of MPH ERCT in ADHD children (6 to 12 years of age) was demonstrated in a double-blind, placebo-controlled laboratory classroom study (B7491005). The primary efficacy endpoint was the average of all post-dose SKAMP-Combined scores measured on the full laboratory classroom day. The onset of efficacy was determined to be 2 hours post-dose and efficacy was maintained through the 8 hour time point (refer to the medical review). Relative bioavailability of MPH ERCT compared to Methylin IRCT (RLD), and food effect was evaluated in healthy adults (B7491004). The sponsor also conducted two studies using pilot formulations (prototype 1 and prototype 2) to evaluate the relative bioavailability to Quillivant XR oral suspension and the effect of chewing.

OCP's major findings are summarized as follows:

- 1. An adequate link has been established between MPH ERCT and Methylin IRCT, the reference listed product, through a relative bioavailability study.
- Different onset and duration of clinical responses are expected upon product switching from Methylin IRCT to MPH ERCT or from MPH ER powder for oral suspension (Quillivant XR®) to MPH ERCT.
- 3. ADHD indication in adolescents and adults can be extrapolated from the efficacy findings from children 6-12 years of age without additional controlled trials.
- 4. The pharmacokinetic profile of MPH ERCT is consistent with the expectation for an extended-release formulation and is sufficient to support a once daily dosing regimen. Following multiple-dosing of MPH ERCT, no significant accumulation is anticipated.
- MPH ERCT can be taken chewed or swallowed as whole.

- 6. MPH ERCT may be given with or without food.
- 7. Patients should avoid alcohol while taking MPH ERCT.

#### 1.1 Recommendation

The Office of Clinical Pharmacology has determined that there is sufficient clinical pharmacology and biopharmaceutics information provided in the NDA to support a recommendation of approval of MPH ERCT. The acceptability of specific drug information is provided below.

Decision	Acceptable to OCP?	Comment
Overall	⊠ Yes ☐ No ☐ NA	Pending labeling agreements with the
		sponsor
Evidence of	☐ Yes ☐ No ☐ NA	One positive registration trial in 6-12
effectiveness		years; efficacy bridged from all
		available information for >13 years.
Proposed dose for	☐ Yes ☐ No ☐ NA	Sponsor proposed a starting dose of 20
general patients		mg; maximum dose of 60mg/day.
Labeling	☐ Yes ☒ No ☐ NA	Pending satisfactory agreement with
		sponsor

### 1.2 Phase IV Commitments

Office of Clinical Pharmacology proposes the following post-marketing study.

PMC or	Key Drug	Rationale	Design Summary (TBD)
PMR	Development		
	Question		
□ PMC □ PMR	What are the PK properties of Quillichew ER in male or female children (4 to less than 6 years of age) with ADHD?	Concentration time profile of methylphenidate determines the onset and duration of the clinical response. It is valuable to assess the PK profile in ADHD patients 4-5 years old and ensure it is similar to that in older patients. This information can be used to support the clinical efficacy and safety trial design.	Study population: ADHD patients 4-5 years old Study design: single dose/multiple dose, open label (b) (4)

#### 2. QUESTION BASED REVIEW

## 2.1 Specific Questions


# 2.1.1 Are there evidence of effectiveness for Quillichew in pediatric patients aged 6-12 years?

Yes. The efficacy of Quillichew in pediatric patients with ADHD (6 to 12 years of age) was demonstrated in study B7491005.

Study B7491005 was a randomized, double-blind, placebo-controlled, cross-over, multicenter, laboratory classroom study. In the open-label dose optimization phase (6 weeks), the initial methylphenidate dose for all subjects was 20 mg once daily in the morning. The dose was titrated weekly in increments of 10 or 20 mg until an optimal dose or the maximum dose (60 mg/day) was reached. After 6 weeks of dose-optimization, subjects were randomized to receive either methylphenidate (with the optimal dose that was established in the open-label, optimization phase) or placebo for one week. Subjects were evaluated for ADHD symptoms and signs using the Swanson, Kotkin, Agler, M-Flynn, and Pelham (SKAMP) rating scale in a laboratory classroom setting at multiple time points during an abbreviated laboratory classroom day.

The primary efficacy endpoint was the average of all post-dose SKAMP-Combined scores measured on the full laboratory classroom day, and this endpoint was met. The onset of efficacy was determined to be 2 hours post-dose, and efficacy was maintained through 8-hour time point.

Figure 1: SKAMP-combined scores over time (LS mean±SE) by treatment group



-source: B7491005 CSR Figure 14.2.1

# 2.1.2 Can Quillichew be approved without designated efficacy study in adolescents and adults?

Yes, Quillichew can be approved for adolescents and adults in the treatment of ADHD.

MPH has been shown to be safe and efficacious in children (6-12 years), adolescents (13-17 years), and adults in the concentration range that Quillichew targets. It is generally believed that a strong PK-effectiveness relationship exists for MPH. Thus, multiple MPH ER products are developed to generate specific time courses of pharmacodynamic effects through their unique shapes of pharmacokinetic profiles. For a specific product, it is essential to demonstrate that the unique shape of pharmacokinetic profile in patients across different age groups

(children, adolescents, and adults) is consistent, so that similar onset and duration of the treatment effect is expected in patients across different age groups.

For Quillichew, similar pharmacokinetic profiles in children, adolescents, and adults are

expected, even though no direct comparison for the pharmacokinetic profiles can be performed. In the development program for Quillichew, pharmacokinetic data were only obtained in adults. No pharmacokinetic information was obtained in children or adolescents. However, Quillichew formulation

The absorption of

The absorption of (b) (4)

The

It has been shown that Quillichew is efficacious between 2-8 hours postdose in patients 6-12 years of age in the pivotal efficacy and safety trial. In addition, similar pharmacokinetic profiles are expected in children, adolescents, and adults. Hence, the efficacy findings from children can be extended to adolescents and adults.

# 2.1.3 Can the same clinical response be expected when patients switch from Quillivant XR suspension to Quillichew of the same dose?

No. Different clinical response may be expected when patients switch from Quillivant XR suspension to Quillichew of the same dose with small difference in exposure profile and clinical efficacy difference based on label.

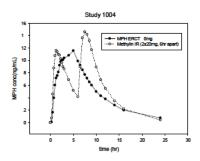
According to the label, Quillivant XR suspension showed efficacy at 0.75, 2, 4, 8, 10, and 12 hours post-dosing, while Quillichew only demonstrated efficacy at 2 hours post-dose and sustained effect through 8 hour but not 10, and 12 hours post-dose time points. So a later onset and shorter treatment duration is demonstrated for Quillichew.

# 2.1.4 Can Quillichew be directly switched from the Methyline IRCT with the same daily dose?

No. Patients currently using IRCT cannot be switched to the same total daily dose of Quillichew.

It is a general belief that clinical response is highly correlated with concentration time curves for MPH products. As shown in Figure 2, MPH demonstrated distinct concentration time curves after administration of MPH ERCT compared to administration of equivalent dose of MPH IRCT. Different clinical response is expected for the two products, and they cannot be switched interchangeably with the same daily dose.

Figure 2: Mean plasma methylphenidate concentration versus time by treatment after single dose under fasted conditions



#### 2.1.5 Can Quillichew be taken chewed or swallowed as whole?

Yes. Quillichew can be taken chewed or swallowed as whole.

Results from a relative BA study showed that there is no significant difference in the PK of MPH when a ERCT prototype 1 tablet was chewed for 20 seconds before swallowing, or the tablet was swallowed as whole (Table 1). Cmax, AUC<sub>inf</sub> and all relevant partial AUCs all met bioequivalence criteria after the tablet was given with or without chewing. Shape of PK profiles was also similar.

Table 1: Pharmacokinetic parameters (mean±sd) of methylphenidate after oral administration of 40 mg MPH ERCT chewed or swallowed as whole under fasting conditions

Parameters	TrtA	TrtB	Geomean ratio
	(n=12)	(n=11)	(%, TrtA/TrtB, 90% CI)
C <sub>max</sub> (ng/mL)	12.4±3.4	11.9±2.1	1.06 (0.99, 1.13)
AUC <sub>inf</sub> (hr*ng/mL)	102.6±29.9	107.1±27.4	1.00 (0.92, 1.08)
AUC <sub>0-3</sub> (hr*ng/mL)	15.8±7.3	17.2±6.7	0.91 (0.92, 1.08)
AUC <sub>3-7</sub> (hr*ng/mL)	40.7±12.2	38.7±8.6	1.09 (0.98, 1.20)
AUC <sub>7-12</sub> (hr*ng/mL)	24.6±7.9	25.6±7.6	1.02 (0.89, 1.16)

Trt A: 40 mg MPH ERCT (chewed for 20 seconds) under fasting conditions

Trt B: 40 mg MPH ERCT (swallowed whole) under fasting conditions

It is noted that the formulation used in this relative BA study was the prototype 1 formulation, not the To-Be-Marketed (TBM) formulation. TBM formulation has

(Table 2). Chewing is not anticipated to change the dissolution of the free drug. Theoretically, grinding force from chewing might increase drug release. The increase in drug release

from th

might change the PK profile. If this assumption is correct, the change in pharmacokinetic profile would be more apparent in a formulation with

such as the prototype 1 tablet, than in a formulation with

such as the TBM formulation. In reality, no meaningful difference in PK profiles and major PK parameters in the comparison study with or without chewing was identified even using the prototype 1 tablet. Therefore, a meaningful change in PK profiles and major PK parameters is unlikely after the TBM product is administered with or without chewing.

In addition, the grinding force on drug release was further assessed through an in vitro dissolution study. The dissolution profiles are found to be similar independent of the grinding force (please refer to ONDP review), which further supports that chewing will unlikely change the PK profile in a meaningful way as compared to swallowing for the TBM formulation.

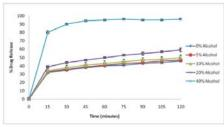
Table 2: Formulation comparison between Prototype 1 and TBM formulation of Quillichew

Composition	Prototype 1	TBM Formulation	
	(b) (4)		

## 2.1.6 Can MPH ERCT be given with alcohol?

No. Based on in vitro studies, about 90% of the drug was released at 30 min time point in 40% alcohol (Figure 4) (For detailed review of the in vitro assays, please refer to ONDP review). Also, alcohol is known to impair CNS function, which might lead to pharmacodynamic interaction with MPH. Therefore, patients should be advised to avoid alcohol.

Figure 4: Dissolution profiles of 40 mg MPH ERCT in 0.1N HCl with different percentage of alcohol



-Source:  $\CDSESUB1\EVSPROD\MF025909$  Module 3.2.P.2 Pharmaceutical Development/Dissolution Method Development Report

## 2.2 Standard Questions

## 2.2.1 What's the relative bioavailability of MPH ERCT?

Pharmacokinetic parameters and profiles of MPH after administration of 40 mg MPH ERCT or Methylin IRCT (2x20mg, 6hr apart) are compared in Table 3 and Figure 2, respectively. Overall, MPH ERCT had about 11% lower AUC<sub>inf</sub> of MPH compared to administration of equivalent dose of MPH IRCT. Comparison of partial AUCs indicated that at the earlier (0-3 hr) and late phases (7-12 hr) of the curves, MPH ERCT had 25-46% lower exposure compared to Methylin IRCT (Table 3).

Table 3: Comparison of Partial AUCs (mean±sd) of MPH after administration of 40 mg MPH ERCT or Methylin IR chewable tablet (20mg\*2, 6hr apart)

Parameters	Treatment A	Treatment C	Geomean ratio
	(n=31)	(n=29)	(trtA/trtC, 90% CI)
T <sub>max</sub> (hr)*	5 (2.5, 6.5)	7.5(0.75, 8.75)	-
$AUC_{0-3}$ (hr*ng/mL)	19.7±8.5	25.7±8.1	0.75 (0.70, 0.80)
$AUC_{3-7} (hr*ng/mL)$	41.6±11.0	27.5±8.3	1.52 (1.46, 1.58)
AUC <sub>7-12</sub> (hr*ng/mL)	28.5±9.2	51.7±13.7	0.54 (0.51, 0.57)
AUC <sub>inf</sub> (hr*ng/mL)	118.1±36.1	132.3±39.8	0.89 (0.87, 0.91)
$T_{1/2}(hr)$	$5.1 \pm 0.8$	$3.3 \pm 0.7$	-

Treatment A: Methylphenidate ERCT - Fasting

Treatment C: Methylin IRCT – Fasting

The link between MPH ERCT and Methylin IRCT, the reference listed product, has been adequately established through a relative bioavailability study under fasted conditions. As shown in Figure 2, the mean pharmacokinetic profile of MPH ERCT is consistent with the expectations for an extended release formulation and is sufficient to support a once daily dosing.

Because of its half-life (~5 hr) and once daily dosing regimen, the first dose is almost completely eliminated from the body by the end of 24-hr period, and no significant accumulation of methylphenidate is expected.

## 2.2.2 Does food affect the bioavailability of MPH ERCT?

High-fat meal increased systemic exposure (AUC $_{inf}$ ) of MPH ERCT by ~ 20%, and C $_{max}$  by ~ 4%. The magnitude of increase in exposure is not expected to have a large effect on the efficacy or safety of the product.

Table 4: Pharmacokinetic parameters (mean±sd) of MPH after oral administration of 40 mg MPH ERCT under fed or fasting conditions

Parameters	Treatment B (n=31)	Treatment A (n=31)	Geomean ratio (90% CI)
C <sub>max</sub> (ng/mL)	13.0±3.7	$12.5 \pm 3.7$	1.04 (0.99, 1.09)
T <sub>max</sub> (hr)*	5 (2.5, 6.5)	5 (2, 5.92)	-
AUC <sub>0-4</sub> (hr*ng/mL)	30.5±11.6	30.3±11.6	1.01 (0.90, 1.11)
AUC <sub>4-8</sub> (hr*ng/mL)	42.7±10.2	38.8±10.4	1.11 (1.06, 1.15)
AUC <sub>8-12</sub> (hr*ng/mL)	27.3±7.4	20.8±6.9	1.34 (1.25, 1.42)
AUC <sub>inf</sub> (hr*ng/mL)	143.9±41.2	118.1±36.1	1.21 (1.17, 1.26)
$T_{1/2}$ (hr)	$5.2 \pm 0.8$	$5.1 \pm 0.8$	-

Treatment A: 40 mg MPH ERCT- Fasting

Treatment B: 40 mg MPH ERCT – Fed

<sup>\*</sup>Median (range)

<sup>\*</sup>Median (range)

## **SIGNATURES**

Huixia Zhang, Ph.D. Reviewer, Psychiatry Drug Team, DCP1 Office of Clinical Pharmacology

Hao Zhu, Ph.D. Team Leader, Psychiatry Drug Team, DCP1

Mehul Mehta, Ph.D. Director, DCP1 Office of Clinical Pharmacology

#### 3. INDIVIDUAL STUDY REVIEW

## 3.1 Relative Bioavailability (1) and Food Effect Study

## **Report** # B7491004 **Study Period**: 6/27/2012-7/12/2012

**Title:** A Three-Way Crossover Relative Bioavailability Study Comparing Methylphenidate HCl Extended-Release Chewable Tablets and METHYLIN Chewable Tablets under Fasting Conditions and Determining the Effect of Food on 40 mg Methylphenidate ER Chewable Tablets.

- Objective: To evaluate the relative bioavailability in healthy subjects between: 1) methylphenidate HCl extended release 40 mg chewable tablets (MPH ERCT) from Tris Pharma, Inc., USA and Methylin™ 10 mg immediate release chewable tablets (Methylin IRCT) from Mallinckrodt administered under fasting conditions, and 2) MPH ERCT 40 mg from Tris Pharma administered under fasting and fed conditions.
- Study Design: This was an open-label, single- and multi-dose, randomized, 3-period, 3-sequence, 3-treatment, crossover study, designed to evaluate the relative bioavailability of MPH ERCT, administered to healthy male and female subjects under fasting conditions as compared to Methylin IRCT. This study also assessed the impact of food on the bioavailability of MPH ERCT. The following treatments were administered to subject in accordance to a randomization scheme:
  - Treatment A: MPH ERCT 1x40 mg/tablet administered under fasting conditions
  - Treatment B: MPH ERCT 1x40 mg administered under fed conditions
  - Treatment C: Methylin IRCT (2 x 10 mg/tablet), 6 hours apart (total dose 40 mg), first dose administered under fasting conditions.
- **Blood Sampling Times (PK):** Predose, 0.25, 0.5, 0.75, 1, 1.25, 1.5, 1.75, 2, 2.25, 2.5, 2.75, 3, 4, 5, 6, 6.5, 7, 7.5, 8, 8.5, 9, 10, 11, 12, 14, 16 and 24 hours post dose.
- Analytical Method:

Analyte	Total/Racemic Methylphenidate
Method	LC-MS/MS
Matrix	plasma
Range (ng/mL)	0.40 to 40.0
Performance	acceptable

#### Results:

## **Formulations**

Table 1. Products used in B7491004							
	Manufacturer	Formulation	Lot #	Expiration Date			
Methylphenidate	Tris Pharma, Inc.	Extended Release	TB-103A	04/2014			
HCl 40 mg		chewable tablets					
Methylin™ 10 mg	Mallinckrodt Inc.	Immediate-Release	0762T80399	05/2013			
		chewable tablets					

#### **Study Population**

	All subjects
Treated/Completed/Withdrawn Due To AE/Other Reasons	33/31/1/1
Age (mean±SD)	32±10
Male/Female	15/16
BMI (mean±SD)	25±2.6
Race (Caucasian/Black/Asian/Hispanic)	9/11/1/10

## **Pharmacokinetics**

Table 1: Mean (SD) Methylphenidate Pharmacokinetic Parameters

Parameter	Trt	n	Arithmetic Mean (CV%)	Geometric Mean	Contrast	Ratio (%)	90% Confidence Interval	Intra-Sbj CV(%)
Cmar	A	31	12.513 (29)	12.081	B vs A	104.05	99.38 - 108.94	11
(ng/mL)	B	31	12.998 (29)	12.571	A vs C	80.00	76.30 - 83.87	11
A 123 11 16.	C	29	15.572 (27)	15.102				
AUC,	A	31	111.782 (31)	107.493	B vs A	120.61	117.02 - 124.31	7
(ng.h/mL)	В	31	133.437 (27)	129.651	A vs C	87.64	84.96 - 90.41	7
A CONTRACTOR OF THE CONTRACTOR	C	29	127.646 (31)	122.653				
AUCinf	A	31	118.122 ( 30)	113.642	B vs A	121.40	118.04 - 124.86	7
(ng.h/mL)	В	31	142.590 (29)	137.963	A vs C	89.11	86.57 - 91.73	7
	C	29	132.388 (30)	127.525				
Tmax	A	31	4.16 (28)	- 1.				
(h)	B	31	4.27 (27)					
	C	29	6.43 (40)					
Kel	A	31	0.1366 (18)				•	
(1/h)	B	31	0.1349 (13)					
	C	29	0.2141 (21)					
Thalf	A	31	5.21 (15)				X	
(h)	B	31	5.24 (15)					
1227	C	29	3.38 (21)					
			Median	Range				
Tmax	A	31	5.00	2.00- 5.92				
(h)	B	31	5.00	2.50-6.50				
	C	29	7.50	0.75-8.57				

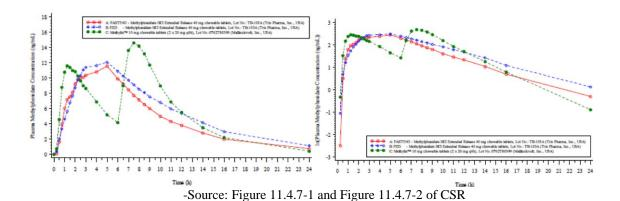
Treatment A: Methylphenidate HCl Extended Release 40 mg chewable tablets - Fasting Treatment B: Methylphenidate HCl Extended Release 40 mg chewable tablets - Fed Treatment C: Methylin<sup>TM</sup> 10 mg chewable tablets (immediate release)- Fasting -Source: -Table 11.4.7-1 of CSR

Table 2: Methylphenidate Partial AUC Analysis

Parameter	Trt	Ba	sed on Measured Arithmetic Mean (CV%)	Plasma Meth Geometric Mean	ylphenida Contrast	te Conce Ratio (%)	entrations 90% Confidence Interval	Intra-Sbj
AUC <sub>0-0.5</sub>	A	31	0.227 (104)	0.163	B vs A	150.28	110.60 - 204.21	76
	В	31		0.245	AvsC	30.70	22.53 - 41.83	76
(ng.h/mL)	-		0.337 (100)		AVSC	30.70	22.33 - 41.83	70
	C	29	0.753 (96)	0.532				
AUC <sub>0-2</sub>	A	31	9.786 (51)	8.797	B vs A	88.81	77.81 - 101.38	32
(ng.h/mL)	В	31	8.692 (49)	7.813	A vs C	57.93	50.55 - 66.38	32
	C	29	16.054 (36)	15.186				
AUC <sub>0.3</sub>	A	31	19.741 (43)	18.339	B vs A	96.22	87.36 - 105.99	23
(ng.h/mL)	В	31	19.013 (43)	17.646	A vs C	74.66	67.58 - 82.47	23
	C	29	25.712 (32)	24.565				
AUC <sub>0.4</sub>	A	31	30.307 (38)	28.566	B vs A	100.86	93.13 - 109.24	19
(ng.h/mL)	В	31	30.521 (38)	28.812	A vs C	89.00	81.98 - 96.61	19
,	C	29	33.465 (30)	32.098				

Treatment A: Methylphenidate HCl Extended Release 40 mg chewable tablets - Fasting Treatment B: Methylphenidate HCl Extended Release 40 mg chewable tablets - Fed Treatment C: Methylin™ 10 mg chewable tablets (immediate release)- Fasting
-Source: Table 11.4.7-2 of CSR

Figure 1: Mean Plasma Methylphenidate Concentration vs. Time Profiles: normal concentration (left panel); ln(concentration) (right panel)



- Safety: Was there any death or serious adverse events? ☐ Yes ☑ No ☐ NA
- Conclusions:
  - 1) MPH ERCT and Methylin IRCT had different shapes of the concentration-time curves. Compared with Methylin IRCT given twice (6hr apart),  $C_{max}$  of MPH ERCT of equivalent dose was 20% lower and did not meet the BE criteria; AUC $_{inf}$  was about 10% lower, but met the BE criteria.
  - 2) Food has no clinically meaningful effect on the PK of MPH ERCT. MPH ERCT can be administered regardless of food.
- Reviewer's Comments: MPH ERCT and Methylin IRCT had different shapes of the concentration-time curves. Owing to the strong relationship of concentration levels and PD effect for MPH products, conventional BE metrics are not appropriate to assess the bioequivalence between formulations. Partial AUC analysis is needed to detect PK difference between formulations and/or treatments. Compared to equivalent dose (i.e., 40mg) of Methylyin IRCT (20mg given 6hrs apart), MPH AUC0-3, AUC3-7, and AUC7-12 was 25% lower, 52% higher, and 46% lower, respectively, after MPH ERCT was administered (Table 3). MPH concentration-time curves are significantly different between the two formulations, and they are not bioequivalent. However, the approval decision will be based on the results of the efficacy and safety trial for MPH ERCT.

Table 3: PK parameters (mean±SD) of MPH after administration of 40 mg MPH ERCT or Methylin IR chewable tablet (20mg\*2, 6hr apart)

Parameters	Treatment A	Treatment C	Geomean ratio
	(n=31)	(n=29)	(trtA/trtC, 90% CI)
AUC0-3 (hr*ng/mL)	19.7±8.5	25.7±8.1	0.75 (0.70, 0.80)
AUC3-7 (hr*ng/mL)	41.6±11.0	27.5±8.3	1.52 (1.46, 1.58)
AUC7-12 (hr*ng/mL)	28.5±9.2	51.7±13.7	0.54 (0.51, 0.57)
AUCinf (hr*ng/mL)	118.1±36.1	132.3±39.8	0.89 (0.87, 0.91)

Treatment A: MPH ERCT - Fasting
Treatment C: Methylin™ IRCT - Fasting

Figure 2: Distribution of MPH PK Parameter Ratios Between Treatments

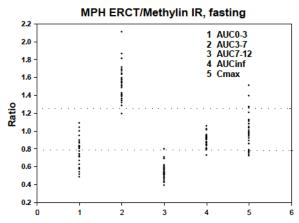
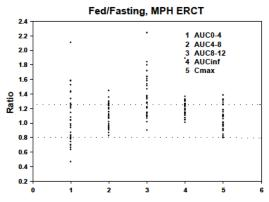


Table 4: PK parameters (mean±SD) of MPH

Parameters	Treatment B	Treatment A	Geomean ratio
	(n=31)	(n=31)	(90% CI)
Cmax (ng/mL)	13.0±3.7	12.5 ±3.7	1.04 (0.99, 1.09)
AUC0-4 (hr*ng/mL)	30.5±11.6	30.3±11.6	1.01 (0.90, 1.11)
AUC4-8 (hr*ng/mL)	42.7±10.2	38.8±10.4	1.11 (1.06, 1.15)
AUC8-12 (hr*ng/mL)	27.3±7.4	20.8±6.9	1.34 (1.25, 1.42)
AUCinf (hr*ng/mL)	143.9±41.2	118.1±36.1	1.21 (1.17, 1.26)

Treatment A: 40 mg MPH ERCT- Fasting Treatment B: 40 mg MPH ERCT - Fed

Figure 3: Distribution of MPH PK Parameter Ratios Between Treatments



## **Overall Comments:**

- 1) An adequate link between MPH ERCT and Methylin ® has been established through the relative bioavailability study.
- 2) The mean PK profile of MPH ERCT is consistent with the expectations for an extended-release formulation and is sufficient to support a once-daily dosing.

- 3) MPH is an established therapeutic agent for the treatment of ADHD, and it has been shown to be effective in the dose range of 18 mg to 72 mg from other formulations. So the selected doses in the registration trial (ie., 20 mg to 60 mg) are reasonable.
- 4) Food has no clinical meaningful effect on the exposure of MPH after MPH ERCT administration. MPH ERCT can be taken without regards to food.

#### 3.2 Relative Bioavailability (2)-Chewed vs Swallowed Whole

### **Report** # B7491002

**Study Period:** 2/12/2011-3/8/2011

**Title:** A Three-Way Crossover Pilot Relative Bioavailability Study Comparing Methylphenidate 40 mg ER Chewable Tablets (Chewed And Swallowed Whole) Versus 25mg/5mL ER Suspension Under Fasted Conditions

- Objective: To assess the relative bioavailability of 40 mg ER chewable methylphenidate tablets administered chewed or swallowed whole compared to that of 40 mg MPH ER powder for oral suspension in healthy adult subjects when administered under fasted conditions.
- Study Design: This was an open-label, single-dose, randomized, three-period, three-treatment crossover study conducted under fasted conditions. A 7-day washout period was observed between the doses:
  - Treatment A: 1 x 40 mg ERCT (chewed for 20 seconds) under fasting conditions
  - Treatment B: 1 x 40 mg ERCT (swallowed whole) under fasting conditions
  - Treatment C: 1 x 40 mg ER suspension followed by 240 mL water under fasting conditions
- **Blood Sampling Times (PK):** Predose, 0.5, 1, 2, 3, 4, 5, 6, 8, 10, 12, 14, 16, and 24 hours after drug administration.
- Analytical Method:

Analyte	Racemic/total methylphenidate
Method	LC-MS/MS
Matrix	plasma
Range (ng/mL)	0.1 to 40
Performance	acceptable

#### Results:

Formulations Products used in B7491002

Tested Product	Manufacturer	Formulation	Batch #
Methylphenidate HCl	Tris Pharma	Prototype I	RD0323-
40 mg		Extended Release	037C
		chewable tablets	
Methylphenidate HCl	Tris Pharma	Extended Release	RD0323-
25mg/5mL ER oral		oral suspension	178S
suspension			

**Study Population** 

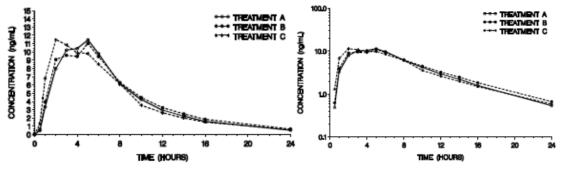
	All subjects
Treated/Completed/Withdrawn Due To AE/Other Reasons	12/9/0/3
Age (mean±SD)	43±11
Male/Female	5/7
BMI (mean±SD)	26.4±2.6
Race (Caucasian/Black/Asian/Hispanic)	11/1/0/0

### Pharmacokinetics

Table 1: Mean (SD) Methylphenidate Pharmacokinetic Parameters: Treatment A (Tablet Chewed) vs Treatment B (Tablet Swallowed Whole), Untransformed Data

Parameter	Least Square Means		Ratio of Means	90% Confidence	Intra-subject	
rarameter	Treatment A			Interval Lower - Upper (%)	Variability (%)*	
AUC <sub>0-t</sub> (ng·h/mL)	98.7087	98.8393	99.87	89.57 – 110.16	13.9	
AUC <sub>04</sub> (ng·h/mL)	26.1167	26.1180	99.99	90.97 - 109.02	11.3	
AUC <sub>0-inf</sub> (ng·h/mL)	102.6258	104.1147	98.57	89.08 - 108.06	12.8	
C <sub>max</sub> (ng/mL)	12.4146	11.6964	106.14	95.06 – 117.22	14.4	
T <sub>max</sub> (h)	4.00	4.25	94.07	71.55 – 116.59	32.9	
Kel (h <sup>-l</sup> )	0.1431	0.1381	103.64	89.49 – 117.79	20.0	
T <sub>1/2</sub> (h)	4.94	5.31	93.16	79.68 – 106.64	18.3	

Figure 1: Mean methylphenidate plasma concentrations for Treatment A (tablet chewed), Treatment B (tablet swallowed whole) and Treatment C (suspension).



-source: Figure 14-1 of Study Report

- Safety: Was there any death or serious adverse events? ☐ Yes ☑ No ☐ NA
- **Conclusion:** There was no significant difference in MPH PK when MPH ERCT was chewed or swallowed as a whole. Methylphenidate ERCT can be taken either way.
- Reviewers Comments:
  - 1) There was also a third treatment group (treatment C) in this study, in which

- methylphenidate ER suspension was administered to the enrolled subjects. Since no labeling was claimed toward comparison between methylphenidate ER and Quillivant ER suspension, this part of the study results was not reviewed.
- Partial AUC analysis was performed to detect PK difference between the two treatments. Our analysis also supported the conclusion that chewing the tablet does not affect the exposure of MPH. MPH ERCT can be administered either way.

Table 2: Partial AUC comparison between treatments

Parameters	TrtA	TrtB	Geomean ratio
	(chewed for 20	(swallowed	(%, trtA/trtB, 90% CI)
	seconds, n=12)	whole, n=11)	
Cmax	12.4±3.4	11.9±2.1	1.06 (0.99, 1.13)
(ng/mL)			
AUCinf	102.6±29.9	107.1±27.4	1.00 (0.92, 1.08)
(hr*ng/mL)			
AUC0-3	15.8±7.3	17.2±6.7	0.91 (0.92, 1.08)
(hr*ng/mL)			
AUC3-7	40.7±12.2	38.7±8.6	1.09 (0.98, 1.20)
(hr*ng/mL)			
AUC7-12	24.6±7.9	25.6±7.6	1.02 (0.89, 1.16)
(hr*ng/mL)			

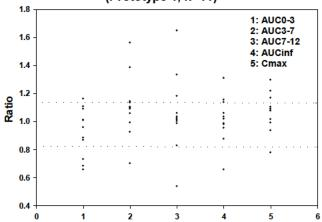
Trt A: 40 mg MPH ERCT (chewed for 20 seconds) under fasting conditions

Trt B: 40 mg MPH ERCT (swallowed whole) under fasting conditions

Figure 2: Distribution of MPH PK Parameter Ratios Between Treatments

Chewed/Swallowed Whole, Fasting,

(Prototype 1, n=11)



3) The formulation used in this study was prototype 1. The difference between prototype and commercial formulation was listed in the Table below.

Composition	Prototype 1		Commercial Formulation	
		(b) (4)		

Our partial AUC analysis indicated exposure to MPH is bioequivalent when tablet was chewed or swallowed as whole. However, since the formulation used in the study was prototype 1, a bridging in dissolution needs to be established between the two formulations to extrapolate the conclusion obtained from prototype 1 to the commercial formulation. For details in dissolution please refer to ONDQA review. Final conclusion will be based on the totality of the information (See QBR 2.1.5).

## 3.3 Relative Bioavailability (3)-MPH ERCT vs Quillivant XR suspension

# **Report** # B7491003 **Study Period**: 7/17/2011-8/2/2011

**Title:** A Relative Bioavailability Study of Two Formulations of Methylphenidate 40 mg ER Chewable Tablets Versus Methylphenidate 25 mg/5 mL ER Oral Suspension Under Fasted Conditions

- Objective: To assess the relative bioavailability of two 40 mg formulations of Methylphenidate HCl ER Chewable Tablet (ERCT) compared to 40 mg of Methylphenidate HCl ER Oral Suspension (25 mg/5 mL) following a single oral dose in healthy adult subjects when administered under fasted conditions.
- **Study Design:** This was an open-label, single-dose, randomized, three-period, three-treatment crossover study conducted under fasted conditions. A 7-day washout period was observed between the doses:
  - $\bullet$  Treatment A: 1 x 40 mg ERCT (prototype 1; chewed for 20 seconds) followed by 240 mL under fasting conditions
  - $\bullet$  Treatment B: 1 x 40 mg ERCT (prototype 2; chewed for 20 seconds) followed by 240 mL under fasting conditions
  - Treatment C: 8 mL x 25 mg/5 mL of Quillivant XR Suspension (40 mg) followed by 240 mL water under fasting conditions
- **Blood Sampling Times (PK):** Predose, 0.33, 0.67, 1, 1.5, 2, 2.5, 3, 3.5, 4, 4.5, 5, 6, 8, 10, 12, 16, and 24 hours after drug administration.

## **Analytical Method:**

Analyte	Racemic/total methylphenidate
Method	LC-MS/MS
Matrix	plasma
Range (ng/mL)	0.1 to 40.0
Performance	acceptable

### **Results:**

Products used in Study

Tested Product	Manufacturer	Formulation	Lot #
Methylphenidate HCl	Tris Pharma	Prototype I	RD0323-
40 mg		Extended Release	186
		chewable tablets	
Methylphenidate HCl	Tris Pharma	Prototype II	RD0323-
40 mg		Extended Release	190
		chewable tablets	
Methylphenidate HCl	Tris Pharma	Extended Release	RD0323-
25mg/5mL ER oral		oral suspension	178S
suspension			

## **Study Population**

	All subjects
Treated/Completed/Withdrawn Due To AE/Other Reasons	15/12/1/2
Age (mean±SD)	37.5±12.2
Male/Female	7/8
BMI (mean±SD)	26.6±3.8
Race (Caucasian/Black/American Indian or Alaskan Native)	6/8/1

## **Pharmacokinetics**

Table 1: Methylphenidate pharmacokinetic parameters following single oral doses

	Summary Statistics of PK Parameters <sup>a</sup> by Treatment (Geometric mean, CV%)			
Parameter, unit	Treatment A	Treatment B	Treatment C	
N <sup>b</sup>	12	12	12	
$C_{max} (ng/mL)$	15.56 (17.4)	16.87 (21.1)	15.67 (21.3)	
$AUC_{0-t}$ (ng.h/mL)	130.44 (22.5)	135.19 (26.4)	126.10 (25.2)	
AUC <sub>0-inf</sub> (ng.h/mL)	136.40 (23.3)	142.51 (26.6)	132.13 (25.7)	
$AUC_{0-4}$ (ng.h/mL)	30.79 (29.5)	34.37 (26.7)	37.95 (24.1)	
AUC <sub>0-Tmax</sub> (ng.h/mL)	29.17 (44.6)	36.05 (37.7)	32.49 (49.6)	
AUC <sub>Tmax-Last</sub> (ng.h/mL)	99.38 (20.8)	97.12 (29.4)	90.50 (27.7)	
$T_{\text{max}}(h)^a$	4.00 (2.5- 6.0)	4.00 (2.0-6.0)	4.25 (2.0-6.0)	
$t_{\frac{1}{2}}(h)^a$	4.66 (13.5)	5.25 (26.3)	5.17 (19.4)	

Treatment A Prototype 1 Methylphenidate HCl ERCT (chewed);

Treatment B Prototype 2 Methylphenidate HCl ERCT (chewed);
Treatment C Reference Product Methylphenidate HCl ER powder for oral suspension

Source CSR s11-0154-abbr-sap

Table 2: Statistical Summary of Treatment Comparisons of Treatment A vs Treatment C and Treatment B vs Treatment C

	Test	Reference	Ratio (test/reference) of Geometric	90% CI for
			mean	Ratio
		Treatr	nent A (test) vs Treatment C (reference)	
C <sub>max</sub> (ng/mL)	15.56	15.67	99.28	91.94-107.21
AUC <sub>0-t</sub> (ng.h/mL)	130.44	126.10	103.44	98.38-108.77
AUC <sub>0.inf</sub> (ng.h/mL)	136.41	132.14	103.23	98.38-108.33
AUC <sub>0.4</sub> (ng.h/mL)	30.79	37.95	81.15	68.68-95.89
AUC <sub>0,Tmax</sub> (ng.h/mL)	29.17	32.49	89.77	72.36-111.38
AUC <sub>Tmax-Last</sub>	99.38	90.51	109.81	99.21-121.53
(ng.h/mL)				
	_	Treate	nent B (test) vs Treatment C (reference)	
C <sub>max</sub> (ng/mL)	16.87	15.67	107.63	98.15-118.03
AUC <sub>0-t</sub> (ng.h/mL)	135.19	126.10	107.21	99.49-115.53
AUC <sub>0-inf</sub> (ng.h/mL)	142.51	132.14	107.85	99.58-116.82
AUC <sub>0-4</sub> (ng.h/mL)	34.37	37.95	90.58	78.50-104.51
AUC <sub>0-Tmax</sub> (ng.h/mL)	36.05	32.49	110.97	85.68-143.74
AUC <sub>Tmax-Last</sub>	97.12	90.51	107.30	90.71-126.93
(ng.h/mL)				

Treatment A Prototype 1 Methylphenidate HCl ERCT (chewed);

Treatment B Prototype 2 Methylphenidate HCl ERCT (chewed);

Treatment C Reference Product Methylphenidate HCl ER powder for oral suspension

- Source CSR s11-0154-abbr-sap appendix 16.1.9.6.3

Table 3: Statistical Summary of Treatment Comparisons of Treatment A vs Treatment B

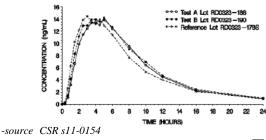
	Test (Treatment A)	Reference (Treatment B – reference for statistical comparison)	Ratio (test/reference) of Geometric mean	90% CI for Ratio
C <sub>max</sub> (ng/mL)	15.56	16.87	92.24	85.50- 99.16
AUC <sub>0-t</sub> (ng.h/mL)	130.44	135.19	96.49	88.65- 105.02
AUC <sub>0-inf</sub> (ng.h/mL)	136.41	142.51	95.71	87.30- 104.94
AUC <sub>0.4</sub> (ng.h/mL)	30.79	34.37	89.59	76.73- 104.61
AUC <sub>0-Tmax</sub> (ng.h/mL)	29.17	36.05	80.90	67.41- 97.08
AUC <sub>Tmax-Last</sub> (ng.h/mL)	99.38	97.12	102.34	89.84- 116.57

Treatment A Prototype 1 Methylphenidate HCl ERCT (chewed);

Treatment B Prototype 2 Methylphenidate HCl ERCT (chewed);

- Source CSR s11-0154-abbr-sap appendix 16.1.9.6.3

Figure 1: Mean methylphenidate plasma concentrations for Treatment A (prototype 1 chewed), Treatment B (prototype 2 chewed) and Treatment C (suspension).



- Safety: Was there any death or serious adverse events? ☐ Yes ☑ No ☐ NA
- Conclusions: Both prototype 1 and prototype 2 formulations met the traditional BE criteria compared to Quillivant ER suspension for C<sub>max</sub> and AUC<sub>inf</sub>. However, partial AUC analysis indicated prototype 1 had about 19% lower exposure in the early phase (AUC<sub>0-4</sub>) with 90% CI of 68.7-95.9. For prototype 2, AUC<sub>0-4</sub> was about 10% lower compared to reference, with 90% CI of 78.5-104.5.

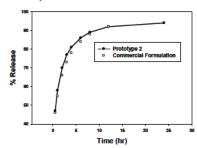
#### • Reviewers Comments:

The formulation used in this study was prototype 2. The difference between prototype and

commercial formulation was listed in the Table below.

Composition	Prototype 2	Commercial Formulation	]
	(b) (4)		

In vitro dissolution profiles indicated that the drug release profiles are very similar for the two formulations (Figure below).



Based on the similarity of the in vitro dissolution profiles between the formulations, it is reasonable to speculate that exposure to MPH could be similar between commercial formulation and Quillivant ER suspension after same dose administration.

## 4. NDA FILING FORM

# CLINICAL PHARMACOLOGY FILING FORM

CLINICAL I HARMACOLOGI FILING FORM								
Application Information								
NDA/BLA	207960	SDN	000	) ]	Rel	ative IND	111020	
Number								
Applicant	Pfizer			Submi	ssi	on Date	2/4/2015	
Generic Name	Methylphe	nidate HCl		Brand	Na	ame	Quillivant Chewable XR	
Drug Class	Central Ne	rvous Syster	n (C	NS) stim	ıula	ant		
Indication	Attention I	Deficit Hyper	racti	vity Disc	orde	er (ADHD)		
Dosage Regimen	Once daily							
Dosage Form	Extended-I Chewable	Release Tablets (ERO	CT)	Route Admin		ration	PO	
OCP Division	DCP1			OND I	Div	ision	OND1	
OCP Review	Pri	mary Revie	wer(	(s)		Seconda	ry Reviewer/ Team	
Team							Leader	
Division		Huixia Zha	ng				Hao Zhu	
Pharmacometrics								
Genomics								
Review	☑ Standard	d 🗆 Priority	$\Box$ E	Expedited	d			
Classification								
Filing Date	V				4/19/2015			
<b>Review Due Date</b>	11/4/2015 <b>PDUFA Goal D</b>				Goal Date	12/4/2015		
	Ap	plication	ı B	ackgr	ou	ınd		
Pfizer is seeking approval of methylphenidate (MPH) HCl Extended-Release Chewable Tablets (ERCT) for the treatment of ADHD in patients aged 6 years and older, via 505b(2) approach. The reference listed drug for this application is the orally administered METHYLIN® (methylphenidate HCl) 10 mg Chewable Tablets (NDA 21475).  In this submission, one pivotal relative BA /food effect study (Study B7491004) in healthy adult volunteers, and a Phase 3 laboratory classroom study (Study B7491005) to evaluate efficacy/safety in pediatric ADHD patients (6 to 12 years old) were conducted to support the development and registration of MPH ERCT. In addition, two pilot studies were also conducted. Study B7491002 evaluated the relative BA comparing MPH ERCT tablet formulation (Prototype 1, administered chewed and swallowed whole) versus Quillivant XR oral suspension. Study B7491003 evaluated the relative BA between two formulations of MPH ERCT.								
	Application Fileability							
Is the Clinical Phart  ☑ Yes ☐ No If no list reason(s)	macology se	ction of the	арр	lication	file	eable?		

Are there	· -	iew issu	es/ comm	ents to be forwarded to the	Applicant in the
☐ Yes	uer:				
☑ Yes					
	comment(s)				
	need for clinical t	trial(s) in	spection	?	
☐ Yes		(3) 11	-special		
☑ No					
If yes exp	lain				
	Cli	nical l	Pharm	acology Package	
Tabular 1	Listing of All Hum	an 🗹	Yes 🗆	Clinical Pharmacology	☑ Yes □
	Studies	No		Summary	No
Bioanal	ytical and Analytic	al 🗹	Yes □	Labeling	☑ Yes □
	Methods	No	)		No
		Clinic	al Pharn	nacology Studies	
St	udy Type	Count		Comment(s)	
In Vitro S	Studies				
☐ Metabo	olism				
Character	ization				
☐ Transp					
Character					
☐ Distrib	ution				
☐ Drug-I	Orug Interaction				
In Vivo S	tudies				
Biopharn					
☐ Absolu					
Bioavailal					
	e Bioavailability	2	Pilot stu	dies	
☑ Bioequ		1	D	1 10 1 00	1 . 1:
☑ Food E	ffect	1	study.	valence and food effect was co	onducted in one
☐ Other					
	harmacokinetics				
Healthy	☑ Single Dose				
Subjects	☐ Multiple				
	Dose				
	☐ Single Dose				
Patients	☐ Multiple				
Dose					
	Balance Study				
☐ Other (					
proportional					
Intrinsic 1	Factors				

☐ Race						
□ Sex						
☐ Geriatrics						
☐ Pediatrics						
☐ Hepatic Impairment						
☐ Renal Impairment						
☐ Genetics						
Extrinsic Factors						
☐ Effects on Primary						
Drug						
☐ Effects of Primary Drug						
Pharmacodynamics						
☐ Healthy Subjects						
☐ Patients						
Pharmacokinetics/Pharma	codynami	ics				
☑ Healthy Subjects						
☐ Patients						
□ QT						
Pharmacometrics						
☐ Population						
Pharmacokinetics						
☐ Exposure-Efficacy						
☐ Exposure-Safety						
Total Number of Studies						3
Total Number of Studies to	o be	In Vitro			In Vivo	3
Reviewed						
Cri	teria fo	r Refusal t	o Fil	le (R	TF)	
RTF Parameter	•	Assessme	nt		Comments	
1. Did the applicant submit						
bioequivalence data compar		□Yes □No				
marketed product(s) and tho	se used in	⊠N/A				
the pivotal clinical trials?						
2. Did the applicant provide		□Yes □No				
metabolism and drug-drug interaction information? (Note: RTF only if there		⊠N/A				
is complete lack of informat	MIN/A					
3. Did the applicant submit						
pharmacokinetic studies to characterize		e				
the drug product, or submit a waiver		□N/A				
request?						
<b>4.</b> Did the applicant submit	✓Yes □No					
comparative bioavailability		□N/A				
between proposed drug prod	luct and					

reference product for a 505(b)(2) application?					
5. Did the applicant submit data to					
allow the evaluation of the validity of	☑Yes □No				
the analytical assay for the moieties of	□N/A				
interest?					
6. Did the applicant submit study	<b></b>				
reports/rationale to support dose/dosing	☑Yes □No				
interval and dose adjustment?	□N/A				
7. Does the submission contain PK and		Individual concentration data are			
PD analysis datasets and PK and PD		included in the study report. Will			
parameter datasets for each primary	□Yes ☑No	request sponsor to send data in in			
study that supports items 1 to 6 above	□N/A	.xpt format.			
(in .xpt format if data are submitted		•			
electronically)?					
8. Did the applicant submit the module					
2 summaries (e.g. summary-clin-	☑Yes □No				
pharm, summary-biopharm, pharmkin-	□N/A				
written-summary)?					
9. Is the clinical pharmacology and					
biopharmaceutics section of the					
submission legible, organized, indexed					
and paginated in a manner to allow					
substantive review to begin?	☑Yes □No				
If provided as an electronic	□N/A				
submission, is the electronic	LIV/A				
submission searchable, does it have					
appropriate hyperlinks and do the					
hyperlinks work leading to appropriate					
sections, reports, and appendices?					
Complete Application					
<b>10.</b> Did the applicant submit studies					
including study reports, analysis					
datasets, source code, input files and					
key analysis output, or justification for	☑Yes □No				
not conducting studies, as agreed to at the pre-NDA or pre-BLA meeting? If	□N/A				
the answer is 'No', has the sponsor					
submitted a justification that was					
previously agreed to before the NDA					
submission?					
	occing Ovelit	y of an NDA			
Criteria for Ass					
(Preliminary Assessment of Quality) Checklist					
Data					
1. Are the data sets, as requested	☑Yes □No				

during pre-submission discussions,	□N/A				
submitted in the appropriate format					
(e.g., CDISC)?					
2. If applicable, are the	□Yes □No				
pharmacogenomic data sets submitted	⊠N/A				
in the appropriate format?	DIVA				
Studies and Analysis					
<b>3.</b> Is the appropriate pharmacokinetic	☑Yes □No				
information submitted?	□N/A				
4. Has the applicant made an					
appropriate attempt to determine					
reasonable dose individualization	☑Yes □No				
strategies for this product (i.e.,	□N/A				
appropriately designed and analyzed					
dose-ranging or pivotal studies)?					
5. Are the appropriate exposure-					
response (for desired and undesired	□Yes ☑No				
effects) analyses conducted and	□N/A				
submitted as described in the					
Exposure-Response guidance?					
<b>6.</b> Is there an adequate attempt by the					
applicant to use exposure-response					
relationships in order to assess the need	□Yes ☑No				
for dose adjustments for	□N/A				
intrinsic/extrinsic factors that might					
affect the pharmacokinetic or					
pharmacodynamics?					
7. Are the pediatric exclusivity studies	☑Yes □No				
adequately designed to demonstrate					
effectiveness, if the drug is indeed effective?	□N/A				
General					
<b>8.</b> Are the clinical pharmacology and biopharmaceutics studies of appropriate					
design and breadth of investigation to	☑Yes □No				
meet basic requirements for	□N/A				
approvability of this product?					
9. Was the translation (of study reports					
or other study information) from	□Yes □No				
another language needed and provided	⊠N/A				
in this submission?					
	iling Mamo				
Filing Memo					
This is optional, discuss with your TL co	ntent and format				

This is a representation of an electronic record that was signed electronically and this page is the manifestation of the electronic signature.

HUIXIA ZHANG 10/27/2015

HAO ZHU 10/27/2015

RAMANA S UPPOOR 10/27/2015